

# Helensville LOT 91, Parkview











T LAND SIZE

448 m<sup>2</sup>



FLOOR AREA

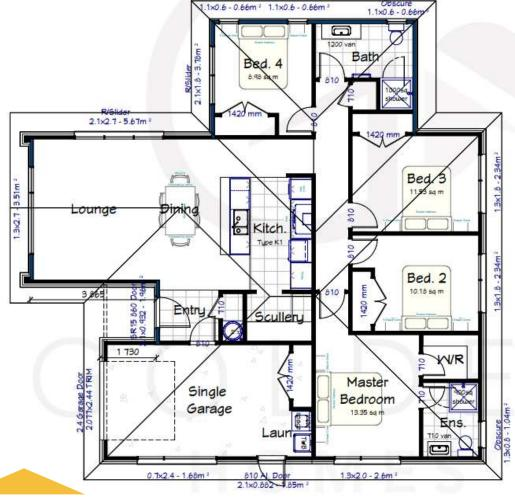
152.8 m<sup>2</sup>

Title Issued

Completion Date - June 2025





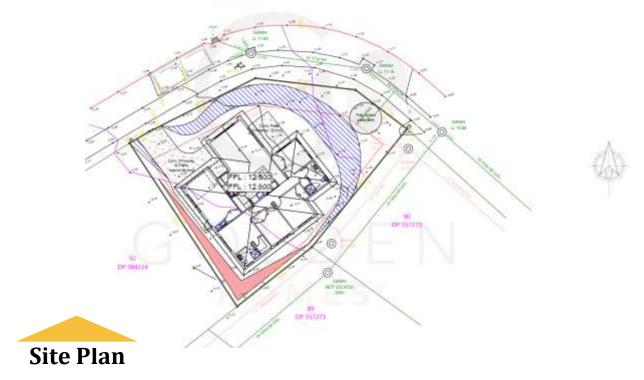


Floor Plan









# **KEY FEATURES**

- Corner Site
- H1 Compliant Home
- Design & Specifications can be Tailored to Personalise your New Home
- > 50 year duralibility statement issued by New Zealand Steel
- Colour Consultant to help with Interior & Exterior Colour Selections



# **Gold Standard Building System**

Beautiful homes designed especially for New Zealand lifestyles and conditions, with top quality fittings, finishes and building materials. Throughout our years of experience, we have been able to perfect our craft down to the tiniest details, resulting in our very own Gold Standard Building System and you get to experience itl Our Gold Standard Building System is where every aspect of building your home comes together in one superior package and ensures that your Golden Home stands out above the rest.



#### START WITH A STRONG FOUNDATION

Your home is built upon a RibRaft concrete floor, a method where foundations sit directly on the ground. These types of foundations are fast to construct in comparison to traditional methods. RibRaft Concrete floors also perform better than traditional methods during earthquakes and were recommended for Christchurch rebuilds. And for your warmth and comfort, they come with an insulation rating up to R2.2



## THERMALLY ISOLATED DOUBLE GLAZED WINDOWS

Thermal breaks on all your window joinery gives you a warmer, drier home by stopping the cold outside air from being transferred inside, eliminating condensation. Low-E Xcel glass is also used to increase insulation values and compliance with H1.



#### **NATURAL VENTILATION**

Breathe easy - We install natural air integrated ventilators in all of our bathrooms and toilets to prevent damp, stale air, keeping it fresh!



#### A WARMER BETTER INSULATED HOME

With R7.2 insulation in your ceiling and a total of R2.5 insulation in your walls (thanks to the R2.2 insulation and R0.3 Home-RAB thermal barrier sheet), your home will stay cool in the summer and be toasty warm in the winter. Good insulation also reduces your energy usage.



#### FIRE RESISTANT

Featuring components such as ZOG steel roof purlins, steel fascia and spouting, ZOG steel framing, plus fire retardant roofing paper and interior wall board, means your home is highly fire resistant and in some cases, fire proof.



#### **ZOG® STEEL FRAMING THAT STANDS THE TEST OF TIME**

With our very own New Zealand made ZOG steel framing, the structure of your home will be as strong as anything. Controlled testing has shown that a steel-framed house with brick cladding can withstand major seismic activity and because steel can't rot or grow mould, it is healthier for your family too.



#### LIGHTER, MORE DURABLE ROOFING

To keep the elements outside where they belong, Golden Homes use metal tile or long run roofs. They are lightweight, easy to maintain with long-lasting colour and ideally suited to New Zealand weather conditions, so you can take comfort in knowing the roof will continue to do its job for many years to come.



#### A DURABLE PROTECTIVE SHIELD

With HomeRAB thermal barrier sheets, your steel framing is well protected from any temperature fluctuations and you gain R0.3 in total wall insulation.



#### **ENERGY EFFICIENT**

The LED lights you'll find throughout your home use up to 80 percent less energy than regular bulbs and last up to 20 times longer. The insulation you have invested in, keeps your home both cool and warm, you'll love the reduced power bills.



## LONG-LASTING COLOUR, INSIDE AND OUT

Your interior walls are painted with Resene Spacecote, an exceptionally durable, abrasion-resistant and easily cleaned finish. Outside we use Resene Sonyx, which is designed to reflect the heat and last longer, even in New Zealand's harsh UV conditions.



# Schedule of Specifications

4 Kanono Way, Helensville 0875, Auckland Section Address: Design and Build plan dated 7.2.24 House Plan Job Number: 152.8 sqM 31183 Floor Area: **GENERAL** Full set of Codemark™ approved plans **Fixed Price Building Contract** Site contour plan by registered surveyor **Building Consent** Included Resource Consent Owners Care Watercare IGC Wastewater Connection rate only - Included **Development Levies Colour Consultation** Construction Risks and Public Liability Insurance Exclusive Goldseal® Completion and Defects Warranty SITE Cut and fill site as per plans with maximum depth of 200mm topsoil. Excess spoil to Excavation remain on site, excludes uncompactable materials Site Access Supply & spread gap 65 Site Safe Fencing Supply & install Scaffolding To perimeter of building as required **Retaining Walls** Nil Power, Water, Phone 20lm From power plinth to meter box located on garage wall Sewer 45lm 100mm dia PVC pipe including underslab to connections Stormwater 89lm 100mm dia PVC pipe to connections Silt trap including connection to stormwater Cesspit Nil Driveway Strip Drain Water Tanks 1 x 22500L Concrete full buried water tank Floating water intake for Water tanks Tank Filters Nil Fire Fighting Tanks Detention/Retention Tanks Nil Rain Garden If required by consent a variation will apply O Wastewater System Nil Water Pump 1 x DAB102 pump and pump house c/w power supply Water Treatment Bugbuster Pro Series Platinum water filter with UV - including power supply LANDSCAPING Nil Decks Landscaping Topsoil - Supply and Spread up to 300sqM max **Fences** Nil

• Included

o Variation Charge may apply

- No Allowance

#### LANDSCAPING cont...

Driveway	37.1sqM In 100mm thick smooth coloured (black, charcoal, red) concrete	
Driveway Crossing	In 150mm thick broom finished concrete	•
Patio and Paths	12sqM In 100mm thick smooth coloured (black, charcoal, red) concrete	
FOUNDATIONS		

#### **FOUNDATIONS**

Roof

M Class Rib-Raft concrete foundation - subject to engineers design. Excludes bridging, Rock excavation, Piling and Insulation



#### **EXTERIOR and FRAMING**

ZOG® G550 90x45x0.75mm Engineered Galvanised Steel Framing

- 50 year Axxis® Steel durability Warranty from NZ Steel
- Asthma Foundation Sensitive Choice Approved
- Independently tested to withstand magnitude 9 earthquake

ZOG® Galvanised Steel K Brace wall bracing system to engineers design

ZOG® G550 30x65x0.75mm Galvanised Steel ceiling and roof battens

Standard wall Height 2400mm - Roof Pitch 28deg




Thermal Break	Homerab Thermal® Rigid Air Barrier - RAB



1001	Saun Strates metal the 1001 on metal satters. Standard estears	
Underlay	Fire Resistant Roof Paper and Metal Battens under Roof Tiles	•
Soffits	4.5mm Hardisoffit - painted with Resene Sonyx low sheen	•
Fascia	185mm Colorsteel metal fascia	

Satin Stratos metal tile roof on metal battens - Standard colours



Fascia	185mm Colorsteel metal fascia

**External Gutter** Classic 125 Colorsteel continuous external spouting

**Downpipes** 80mm round coloured

- No Allowance

## **EXTERIOR** and **ERAMING** cont.

EXTERIOR and FRAM	IING cont	
Windows	Low-E Xcel Glass Double Glazed Thermally Isolated aluminium joinery with pre-primed H3 treated FJ pine liners and 40mm single bevel FJ architraves	•
Etchlite Glass	To bathroom and ensuite all remaining glass is clear	•
Tinted Glass	Nil	-
Exterior Hose Taps	2 Brass HMC 15mm taps	•
Front Door	Stellar SR-15 aluminium door - with Etchlite glass inserts	
Front Door Hardware	Schlage Ease 2 - Black	<u> </u>
Brick Exterior Cladding	70mm clay kiln-fired bricks - Standard collection	
Brick Mortar	Natural (grey) colour mortar - rolled finish	•
Exterior Cladding - 2	James Hardie Linea Oblique 200 Vertical - painted with Resene cool colours low sheen	
Exterior Cladding - 3	Nil	-
Exterior Cladding - 4	Nil	-
Garage Door	Ribline Insulated Colorsteel sectional door(s) c/w opener and remotes	
		N 100
Garage Door Glass	Nil	-

• Included o Variation Charge may apply - No Allowance

#### **INTERIOR**

Interior Doors	Flush HC MDF paint quality doors -1980mm

Schlage Latitude satin chrome - Privacy locks to bathroom and ensuite



9

Sliding Doors

Interior Door Hardware

Nil

Door Architraves	Eco Trim 40x10mm Pine single bevel	•
Skirting	Eco Trim 60x10mm Pine single bevel	•
Cornice	Square Stopped	•
Plasterboard	10mm Gib Standard with 10mm Gib Aqualine to Bath & Ensuite - stopped to Level 4 paint finish	•
Shelving	HWC - 5 Powdercoated white ventilated shelves  Wardrobes - 1 Powdercoated white ventilated shelf - White  Hall Cupboard - 1 Powdercoated white ventilated shelf - White	
Ceiling Insulation	Two layers R3.6 Pink Batts	•
Exterior Wall Insulation	R2.2 Pink Batts Steel - Total R2.5 including R0.3 from HomeRAB Thermal	•
Noise Insulation	Nil	-

# **KITCHEN**

Ceiling Hatch

Kitchen Concept Beachside - Type 217
Scullery Concept Pineridge concept

Benchtops - 20mm Engineered Stone

Laser Edge Door and Drawer fronts

Stainless Steel Mercer DV208 Undermounted with draining tray

Hettich soft close hinges, artic grey drawer bases and non-slip mats

The Hatch 600x500mm

2355mm high units with 52mm negative detail and bulkhead

Softclose Double Rubbish Bin under bench

Glass Splashback painted in Resene Colours



Note: Type 117 Kitchen Concept with Seacrest Scullery

Sink Mixer Methven Gaston - Chrome - GAKCP



Included

o Variation Charge may apply

- No Allowance

Int

# **KITCHEN APPLIANCES**

KITCHEN APPLIANCE	LJ		
Oven	1	Fisher & Paykel - Single 85L 5 Function - OB60SC5CEX2	
Hob	1	Fisher & Paykel - Front Control Ceramic - CE604CBX2	
Rangehood	1	Fisher & Paykel - Designer Canopy 90cm - HC90DCXB3	
Dishwasher	1	Fisher & Paykel - Contemporary - DW60FC2X1	No.
Microwave		Nil	-
Waste Disposal		Nil	-
PLUMBING			
Vanities	2	Michel Cesar Qubo - Wall Hung - S/Bowl - White	
Vanities	0	Nil	-
Basin Mixer	2	Methven Echo Minimalist - Chrome - EM8101 MP	1

• Included | o Variation Charge may apply | - No Allowance

# PLUMBING cont...

Showers	2	Clearlite Millennium - White liner - Satin door frame - 2000mm high	
Showers	0	Nil	-
Shower/Bath Mixer	2	Methven Echo Minimalist - Chrome - EM8107 MP	P
Slide Shower Rail	2	Methven - Echo Minimalist - Chrome - EM8510 MP	*
Bath		Nil	-
Bath Spout		Nil	-
Toilet	2	VCBC Sphere SPH-351 - Rimless - Soft Close Seat and Lid - White	
Mirrors	2	Vinyl backed 1M high and full length of vanities	•
HWC	1	Rheem 180L HWC - MP 488 x 1720H 3Kw A Grade	•
Laundry Tub	1	Robinhood ST7003	
Fridge Tap	1	Water supply to Fridge	•

o Variation Charge may apply - No Allowance Included

#### **ELECTRICAL**

Lights 32 Recessed LED Downlights  Outside Lighting 2 Rectangular Up/Down with LED lamps  Light Switches Legrand Excel Life with LED rings - 2 Two Way Circuits
Light Switches Legrand Eycel Life with LED rings - 2 Two Way Circuits
Light Switches Legiand Excet Life with LED rings - 2 Two way Circuits
Power Points 20 Legrand Excel Life
Entertainment 1 TV - Telephone - Data Point - Network Data Hub
Smoke Detectors 2 Hardwired Smoke Detectors •
Heated Towel Ladder 2 Goldair Stainless Steel Heated Towel Ladder
Extractor Fans 2 Light Extractor Fans •
Alarm Nil -
Heating Nil - Nil -

#### **DECORATING**

Laying of one row of tiles between vanity and mirror including tile trim

Resene Spacecote Flat Finish paint to ceilings

Resene Spacecote Low Sheen paint to walls

Resene Lustercryl semi-gloss paint to doors, trims and skirting

Resene Sonyx Low sheen to soffits and trims







## **COVERINGS**

Carpets	Cable Bay carpet on 11mm underlay to Lounge, Dining, Hall, Bedrooms, Robes	•
Garage Carpet	Nil	0
Tile Supply	up to RRP \$80 per sqM plus delivery	•
Laying of Floor Tiles	Regular square pattern to Entry, Kitchen, Bathroom and Ensuite - Excludes Features	•
Laminate Flooring	Nil	-
Window Dressings	Nil	-
HANDOVED.		

#### $\mathsf{IANDOVFR}$

HANDOVER	
Pre-handover walkthrough with Construction Supervisor	•
Professional House Clean	•
Site cleaned of Construction Rubbish	•
Customised Product Warranty and Maintenance Online Portal	•

Included o Variation Charge may apply - No Allowance

Int

Zano Limited

09 478 0440



# The Process



## MEET AND GREET

Meet our knowledgeable and friendly Sales Team to look at your best options.



# **CHOOSE YOUR HOUSE & LAND PACKAGE**

Choose from one of our predetermined house & land packages, alternately we can design your dream home on one of our sites with our in-house design team.



# SIGN SALES & PURCHASE AGREEMENT

Sign your conditional fixed-price contract with a 14 day due diligence period to allow for finance and solicitor's approval.



## **BUILDING PROCESS**

Once the Building Consent is issued, one of our Construction Supervisors will contact you and will ensure that your build runs smoothly.



## **COUNCIL SIGN OFF**


This is a passed final inspection, together with the necessary paperwork your Code of Compliance Certificate is requested.



# **HANDOVER**

An exciting day!





# Build your dream home with Golden Homes.



